## **Commercial or Residential project?**

The Hills HideAway will fit your requirements.





#### New model, new sizes

The Hills<sup>™</sup> HideAway is a projection screen installation system that allows the seamless and discreet installation of both LP Morgan<sup>™</sup> and Grandview<sup>™</sup> projection screens. Mounted within the ceiling cavity, the robust backing box allows the structural component of the HideAway to be pre-installed. Plaster and Paintwork can now be applied around the unit. Once complete, the trim and door can be installed for a professional and perfect finish, every time,

The new Hills HideAway is the next stage for HideAway systems and ships with bracketry fitted for both LP Morgan and Grandview screens allowing on site selection of the screen that will be fitted: Face the backing box one way for Grandview screens, face it the other for LP Morgan screens.

#### Grandview

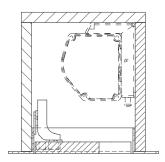
By installing the Back Box using the Grandview orientation, the pre-installed brackets are aligned to install your Grandview screen in the correct orientation and to allow power and cable management alignment. The system will operate as existing Grandview HideAways operate.

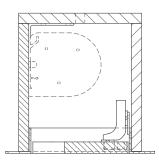
## LP Morgan

By selecting the LP Morgan orientation during installation, the correct alignment of bracket and cable management penetrations allows installation of your LP Morgan screen. Brackets are, again, supplied and pre-installed and the Hills HideAway operates as existing LP Morgan HideAways operate.

## Features of the Hills HideAway include:

- Stapled and glued construction
- Site friendly particle board backing box •
- Made from ecologically sustainable timbers
- Control and power exit holes
- 100% Australian made



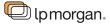


Fitted with Grandview

Fitted with LP Morgan







#### **GRANDVI**



P: (02) 9647 1411 nsw@hillssvl.com.au

ACT P: (02) 6228 1477 act@hillssvl.com.au

P: (03) 9890 7477 vic@hillssvl.com.au

VIC

P: (07) 3852 1312 ald@hillssvl.com.au

**QLD** 

SA P: (08) 8408 8300 sa@hillssvl.com.au WA P: (08) 9204 0200 wa@hillssvl.com.au

P: (09) 415 9426 nz@hillssvl.com.au

NZ

# **Compatibility Matrix**

LP Morgan and Grandview HideAways. Now one easy to install unit.

Hills HideAway	HideAway sizes	HideAway slot		Grandview screen	LP Morgan screen
HH1	Custom	Custom	Custom	As selected	As selected
HH2	220	2040	50	As selected	72V, 84V, 72H, 74W
ННЗ	256	2400	50	GRSE084V GRSE100V GRSF085H GRSF092H GRSG094C GRSG103C	90V, 100V, 82H, 92H, 85W, 94W
HH4	298	2815	50	GRSE120V GRSF102H GRSF112H GRSG110C GRSG103C	120V, 100H, 110H, 100CS, 105CS, 103W, 113W
HH5	336	3050	90	GRSB120H GRSB120C GRSB130H GRSG130C	120W, 130W, 140W
НН6	375	3590	90	GRSB140H GRSB150H GRSA150V GRSG140C GRSG150C	N/A
HH7	500	4750	90	GRSA180V GRSA200V GRSB160H GRSB180H GRSB200H GRSB180C GRSB200C GRSG160C GRSG180C GRSG180C	N/A





More information on the Hills HideAway can be found at www.herma.com.au Herma Technologies is a division of Hills SVL

NSW
ACT
VIC
QLD
SA

P: (02) 9647 1411
P: (02) 6228 1477
P: (03) 9890 7477
P: (07) 3852 1312
P: (07) 38

SA P: (08) 8408 8300 sa@hillssvl.com.au WA P: (08) 9204 0200 wa@hillssvl.com.au NZ P: (09) 415 9426 nz@hillssvl.com.au